Journal of Feline Medicine and Surgery http://jfm.sagepub.com/

AAFP and ISFM Feline Environmental Needs Guidelines

Sarah L H Ellis, Ilona Rodan, Hazel C Carney, Sarah Heath, Irene Rochlitz, Lorinda D Shearburn, Eliza Sundahl and Jodi L Westropp

Journal of Feline Medicine and Surgery 2013 15: 219 DOI: 10.1177/1098612X13477537

The online version of this article can be found at: http://jfm.sagepub.com/content/15/3/219

Disclaimer

The Journal of Feline Medicine and Surgery is an international journal and authors may discuss products and formulations that are not available or licensed in the individual reader's own country. Furthermore, drugs may be mentioned that are licensed for human use, and not for veterinary use. Readers need to bear this in mind and be aware of the prescribing laws pertaining to their own country. Likewise, in relation to advertising material, it is the responsibility of the reader to check that the product is authorised for use in their own country. The authors, editors, owners and publishers do not accept any responsibility for any loss or damage arising from actions or decisions based on information contained in this publication; ultimate responsibility for the treatment of animals and interpretation of published materials lies with the veterinary practitioner. The opinions expressed are those of the authors and the inclusion in this publication of material relating to a particular product, method or technique does not amount to an endorsement of its value or quality, or the claims made by its manufacturer.

> Published by: International Society of Feline Medicine



American Association of Feline Practitioners



and

http://www.sagepublications.com

Additional services and information for Journal of Feline Medicine and Surgery can be found at:

Email Alerts: http://jfm.sagepub.com/cgi/alerts

Subscriptions: http://jfm.sagepub.com/subscriptions

Reprints: http://www.sagepub.com/journalsReprints.nav

Permissions: http://www.sagepub.com/journalsPermissions.nav

>> Version of Record - Feb 19, 2013



AAFP and ISFM Feline Environmental Needs Guidelines

Guidelines rationale: A cat's level of comfort with its environment is intrinsically linked to its physical health, emotional wellbeing and behavior. Having a basic understanding of the cat's species-specific environmental needs and how cats interact with their environment will provide a foundation for addressing these fundamental requirements.

Environmental needs: Addressing environmental needs is essential (not optional) for optimum wellbeing of the cat. Environmental needs include those relating not only to the cat's physical surroundings (indoors or outdoors; in the home environment or at the veterinary practice)

but also those affecting social interaction, including responses to human contact.

Five 'pillars' framework: The authorship panel has organized the Guidelines around five primary concepts ('pillars') that provide the framework for a healthy feline environment. Understanding these principles and the unique environmental needs of the cat will help veterinarians, cat owners and care-givers to reduce stress, the incidence of stress-related disorders, and unwanted behavior in their feline patients and pets. The recommendations in the Guidelines apply to all pet cats, regardless of lifestyle.



Veterinarians have the privilege and responsibility to improve the health and wellbeing of cats. Along with other health care team members, veterinarians must advise clients not only on medical issues and preventive health care, but also about the importance of meeting the environmental needs of the cat. Several diseases as well as unwanted feline behaviors have been associated with stressful environmental situations. ¹⁻³ Providing an appropriate environment for feline patients in their home and at the veterinary practice can prevent, improve or resolve these problems. ^{4,5}

The terms environmental enrichment and environmental modifications have been used extensively in the literature to refer to environmental changes for the benefit of the cat. These terms are not used in these Guidelines because it is more accurate to focus on the cat's environmental needs.

Environmental needs include those relating not only to the cat's physical surroundings (indoors or outdoors) but also those affecting social interaction, including responses to human contact. Most veterinarians have not received education in veterinary school about under-

Addressing environmental needs – how does it help?

- ♣ Fewer unwanted behaviors and less illness
- ♣ Improved recognition of disease
- Expansion of services and increased value of feline care at the veterinary practice
- Easier handling of cats at home and in the practice
- Strengthened bond between owner and cat
- ♣ Reduced stress in multi-cat households
- Happier cats!

standing cats and their needs since this is a relatively new area. Recognizing the importance and benefit also may not be intuitive for some clinicians.⁶ Cats often do not express overt signs of stress and anxiety. Studies have suggested that even stoic cats can have elevated levels of catecholamines and other stress hormones.^{1,5}

Environmental needs are often not addressed until the cat exhibits signs that attract the care-giver's attention. Often these overt signals consist of negative behaviors that are labeled as bad, inappropriate or aggressive. Only then do most owners and





Sarah L H Ellis BSc (Hons) Dip CABC PhD Guidelines Co-Chair

> Ilona Rodan DVM DABVP (Feline) Guidelines Co-Chair

Hazel C Carney DVM MS DABVP

Sarah Heath
BVSc DipECAWBM (BM)
CCAB MRCVS
European Veterinary Specialist
in Behavioural Medicine
(Companion Animals)

Irene Rochlitz BVSc MSc PhD MRCVS

Lorinda D Shearburn DVM

Eliza Sundahl DVM DABVP (Feline)

Jodi L Westropp DVM PhD DACVIM



The AAFP and ISFM welcome endorsement of these guide-lines by the American Animal Hospital Association (AAHA).







veterinarians recognize that remedies are needed. Proactively anticipating environmental needs early in a cat's life and consistently responding when issues occur can help to avoid environmental stressors that could trigger unwanted behavioral and medical consequences. Veterinarians can add an extra value to their services by assessing their patients' environmental needs and helping owners develop strategies to accommodate them. By utilizing the strategies discussed in these Guidelines, it is possible to have happier cats, more satisfied owners and a stronger veterinarian—client—patient relationship.

Understanding the cat's needs and behavior

Understanding the behavior associated with a cat's environmental needs allows veterinarians to enhance the health and quality of life of their feline patients. Conversely, failing to understand these needs can create an environment where cats cannot express their natural behaviors. In some cats this can result in stress, undesirable behaviors and illness that affect the owner–cat relationship. Adverse behaviors are especially problematic because they are a leading cause of pet abandonment and euthanasia.⁹

Pet cats retain many behaviors of their wild ancestor, *Felis lybica*, the African wildcat. The association between cats and people began about 10,000 years ago as a mutually beneficial relationship. Cats were attracted to the rodents that would eat harvested grain, giving the cats a food supply while preserving the grain stores for human use. This mutually beneficial relationship required no modification or genetic selection of the cat's innate behavior. II,12

The solitary hunter

Most feline behavior and interaction is designed to enable the cat to hunt safely and to protect itself. As solitary hunters, cats may eat 10–20 small prey per day. It has been suggested that up to half of a cat's hunting cycles are unsuccessful. Avoidance and evasion of threat are critical to the survival of solitary hunters. Cats prefer a familiar territory in which they have an awareness of their physical and social environment. This sense of control makes the cat feel comfortable and reduces stress. Predictability, familiarity and routine enhance the cat's coping ability.

Cats display a heightened fight-or-flight response as a protective mechanism in response to fear.¹⁷ If cats are forced to leave a familiar territory (eg, for a veterinary visit or as a result of a household move), or if a suspected threat such as a new cat enters their

Environmental needs are often not addressed until the cat exhibits signs that attract the care-giver's attention.

territory, they respond by avoidance or hiding. Fighting usually occurs only as a last resort when escape is not possible. Hiding is a coping behavior that cats display in response to stressful situations and when they want to avoid interactions with other cats, animals or people. By recognizing and respecting the more subtle fear responses, we can often prevent escalation of stress behaviors and potential injury to the cat.

Another feline protective mechanism is to

Another feline protective mechanism is to avoid showing outward signs of weakness, pain or illness. Unfortunately, this important survival behavior often delays recognition of illness by humans, and has led to the mistaken impression that cats are independent and do not need regular medical care. Educating clients about the importance of preventive care, early treatment intervention, and how to recognize early, behavior-related signs of illness will provide improved feline health and welfare.

Feline social structure

Cats as a species have a flexible social system. They can either live alone or in groups if there are sufficient resources. 19,20 When there are sufficient food sources, females, which are usually related, may live in colonies and collaboratively nurse and rear their kittens. Males generally have a larger home range or territory, providing sufficient resources that enable them to survive alone.

Cats select their preferred affiliates, which are usually related cats. Affiliates show mutual affection by allogrooming (grooming each other) and allorubbing (rubbing against each other). They will rest and sleep together (Figure 1) and sometimes play together. Cats prefer petting of the head, cheek and chin in favor of petting the abdomen or other areas of the body, which can lead to aggressive behavior. These facial regions are used in both scent and tactile affiliative communication between cats and have been shown to be the areas that produce the most positive responses to human contact. Generally, cats will rub against their care-givers or other humans to mark their scent and as a sign of familiarity.²¹

Many cats do not get along well in multi-cat

households if their environmental needs are not being met. However, this often goes unnoticed unless they fight, exhibit behavior problems or develop stress-related illness. People often assume cats like each other if they congregate to eat or sleep. However, this intermingling may occur simply because food or other

Figure 1 For those cats who enjoy the company of their own species, it is often with related individuals or, if unrelated, those they have been together with since kittenhood. Courtesy of Ilona Rodan



220 JFMS CLINICAL PRACTICE

resources are in a single location. Many cats in multiple cat households learn to 'time share' their access to community resting or eating places, visiting them at different times from each other. Providing multiple environmental resources that are out of view of other resource locations allows cats easy access and gives them a sense of control. Environmental resources include food, water, toileting areas (litterboxes or trays), rest and sleep areas, and elevated areas (perches) (Figure 2). (The following sections, describing the five pillars for a healthy feline environment, provide a more detailed discussion of environmental resources.) Access to an

elevated area increases the cat's vertical space and allows it to monitor its environment. If all resources are placed in different locations, individual cats can avoid seeing other cats, minimizing competition for resources, bullying and stress.²⁰

Cats do not welcome unfamiliar cats into their territory, and usually show aggression towards these strangers. If unfamiliar cats continue to approach and become familiar, they may be integrated into the group over time. A gradual process of increasing familiarity should occur when a new cat is introduced into a household with existing cats. Unless resident cats feel secure and have a sense of control, stress and conflict will occur with the arrival of newcomers. Giving cats in multi-cat households choices through provision of multiple locations for hiding, perching, toileting, and food and water access will reduce fear and convey a sense of control. It is generally easier for adult cats to accept kittens rather than other adult cats.²² Cats are more likely to allogroom a related cat than one that is unrelated.^{23,24} Adopting a socially bonded pair such as siblings is preferable to adopting cats from different social groups.

The most critical age for kittens to socialize with and adapt to humans is between 2 and 7 weeks, a period that potentially has long-term developmental effects.¹² Kittens that have positive handling experiences during this formative period cope with stress better, display less fear and learn tasks more quickly than kittens that do not receive positive handling at the same age.²⁴

Feline senses and communication

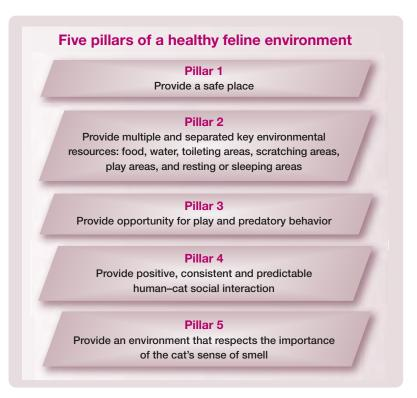
Cats' keen senses allow them to be successful hunters, to readily identify familiar animals and territory, and to protect themselves from unfamiliar threats. For example, cats can hear the ultrasonic chatter of rodents to help locate their prey and this aural acuity helps to identify sounds of potential danger. 12,13 Loud and



Figure 2 Access to an elevated area allows a cat to monitor its environment. Courtesy of Patricia K Putnam

unfamiliar sounds, either at home or in a veterinary practice, can arouse fear in the cat. Their excellent sense of smell helps cats detect chemical and olfactory signals (eg, rub markings) left by another cat. Visits to the veterinary practice can be less stressful for a cat if its owner brings along an object with the cat's own scent, such as its bedding. Applying a synthetic feline facial pheromone analog mimics natural pheromones that are deposited when a cat rubs its face on objects, and can provide a calming effect in unfamiliar or stressful environments or situations. 25,26

Much of the communication among cats is designed to prevent altercations over food and territory and to avoid the risks of active fighting.²⁰ Cats communicate through marking and posturing. Marking is normal behavior and includes scratching, rubbing the face or body on objects, spraying and middening (fecal marking), especially in a multi-cat household.²⁷ Indoor spraying by neutered cats can be the result of increased environmental stress. Cats posture with their body, tail and face. Facial posturing, especially involving the ears, eyes and whiskers, is a more immediate response than body postures.²⁸ By recognizing feline posturing and vocalization, veterinary personnel can educate clients to be alert for early signs of altercation, and can avoid conflict among feline patients during an examination or other encounters in the practice.



Pillar 1 - Provide a safe place

Description

For a cat, a safe place is a private and secure area, often in a raised location. These features give the cat a sense of enclosure, isolation or seclusion. A safe place is one that a cat can retreat to so that it feels protected. threatening or unfamiliar. All of the cat's senses are mobi-If the cat cannot see a potential threat, it feels safer, even if its whole body is not fully concealed. When a cat is relaxed, a safe place can also function as a resting or sleeping area.

Methods

Provide individual hiding places for the cat.

Cardboard boxes, cat carrier

- ❖ A cardboard box placed on its side, to allow easy access and a roof, provides a safe place from a perceived threat.
- A perch on the roof of the box will enable the cat to feel safe and secure (Figure 3).
- A cat carrier is a transportable, safe place that smells familiar to the cat (Figure 4); avoid carriers that do not allow concealment (eg, open wire cages), or place a blanket over part of the carrier to aid hiding.
- ❖ To provide a familiar scent for the cat, use the cat's own bedding or an article of clothing with the scent of a familiar person.
- ❖ A cat can be examined in the bottom of a disassembled cat carrier.



Pillar 1 - rationale

While cats can comfortably live alone or in social

groups, they hunt alone. The risk of injury represents a serious survival risk. As a result, cats tend to 'avoid and

evade' rather than confront perceived threats. A safe place

enables the cat to withdraw from conditions it considers

the option to withdraw, a cat is able to exert

some control over its environment,

which it finds satisfying in

itself.5,29,30

Figure 3 This box has several features of a 'safe place' for a cat. The cat can conceal itself inside while still being able to see its outside environment, and it has a perch where it can maintain vigilance and a sense of isolation. Courtesy of Sarah Ellis



Figure 4 A carrier is a transportable safe place where a cat has the option of concealing itself. Courtesy of Sarah Ellis



Figure 5 An ideal perch for a cat is elevated, with a padded cover and a hammock-style depression to provide a sense of concealment. Courtesy of Deb Givin

Perches and shelves

- Perches should be wide enough and long enough to allow the cat to fully stretch.
 - A hammock-style dip in the middle of the perch or shelf will aid the cat's sense of feeling hidden (Figure 5).

Other considerations

- lized to detect threatening conditions, which are signaled by strange smells, loud or strange noises, unfamiliar The decision to keep a cat objects, and the presence of unknown or disliked anialways indoors, provide them free mals. The degree of sensitivity to perceived threats access to the outdoors, or a varies according to individual cats. By having combination thereof, lies with the individual, and is impacted by beliefs in that country, local ordinances and safety of location.
 - If possible, pet cats should have free access to safe places outdoors, which is their natural environment. An outdoor enclosure protects the cat from injury and from contact with predators and with free-roaming cats, which may increase the risk of infectious disease exposure (Figure 6a). Leash-walking is another safe option, as long as the cat has been positively trained to leash and halter, and leash-walking is loose, allowing the cat choice as to where it wants to walk (Figure 6b).
 - ♣ In multi-cat households, a safe place should have more than one entry so that access cannot be easily blocked by another cat.
 - There should be at least as many safe places, sized to hold a single cat, as there are cats in a household.
 - Multiple safe places should be in areas separated from each other.
 - For kittens and older cats that have limited mobility, boxes, perches and shelves should be placed at a relatively low height or at levels that can be reached via ramps to ensure easy access.
 - ❖ A cat carrier that is always left out in an area that is easily accessible to the cat is a portable safe place that minimizes stress associated with transportation or a change in environment.
 - Cats in the veterinary practice should be caged in a separate room from dogs to reduce fear and stress.
 - ♣ A safe place in the veterinary practice needs to be easily cleaned and disinfected by virtue of its construction (eg, plastic cat carriers, laminate shelves or perches), or it should be disposable, such as a cardboard
 - ❖ A safe place in the veterinary practice should still allow the cat to be monitored for example, by providing a towel to cover a portion of a cage door. This is especially important for newly arrived or convalescent cats.





Figure 6 Examples of how to create a safe outdoor environment for a cat: (a) a fenced enclosure with various objects that enable the cat to hide, exercise and play; and (b) a leash for outdoor exercise or walking. Images courtesy of Ilona Rodan

Pillar 2 - Provide multiple and separated key environmental resources

Description

Key environmental resources include the feeding, drinking, toileting, claw scratching, play and resting/sleeping areas. These key resources should be available in multiple locations, either to provide separate access in multi-cat households or several choices for individual cats. Each key resource should be placed in its own location, separate from other resources.8,23

Figure 7 Two types of scratching areas are shown: (a) a sisalcovered surface on an elevated perch; and (b) a scratching pad. Courtesy of Sarah Ellis (a) and Deb Givin (b)

Pillar 2 - rationale

Since cats are solitary survivors, they need to have free access to key environmental resources without being challenged by other cats or other potential threats. In addition to avoiding competition for access, separation of resources reduces the risk of stress and stress-associated diseases, and satisfies the cat's natural need for

exploration and exercise.

Methods

Each environmental resource – toileting area, food and water bowls, play area, resting or sleeping area, scratching area (Figure 7) should be in a separate location, enlarging the area of the cat's environment and physically separating the resources. A cat should have a choice for each resource; for example, a minimum of two resting areas, two feeding areas and two toileting areas. Food and water resources should be separated from each other. Providing individual eating locations allows for the privacy needed to prevent the stress associated with feeding competition. Expanding the habitat prevents cats in a multi-cat household from eating and drinking in close proximity to one another.

Other considerations

- Multiple outdoor locations for key resources should be available whenever
 - Outdoor access to fresh drinking water may include water fountains or a rain-collection dish.
 - Suitable outdoor toileting areas include rakeable surfaces such as sand or soil that cats can dig in; these should be situated in a quiet, private area.
- Outdoor scratching areas should be available, such as a tree trunk or a wooden upright post covered with sisal rope (Figure 7a).
- ❖ To minimize risk of disease transmission and threats to the cat's security, food should not be placed outdoors if other animals have access to it.
- Indoor resting areas, such as a perch or secluded surface, should include a location that allows the cat visibility of the outdoors.
- Ample physical separation should be maintained between toileting areas and other environmental resources.
- ❖ In a multi-cat household, a cat may be part of a social group (see box on page 224) or behave as a solitary cat. Several social groups can live within the same household. In either circumstance, there should be sufficient separation of resources to support all cats

and social groups.

- Every cat within a household should have its own separate feeding stations.
- Each group in the same household should have physically separate resources so that they do not have to share access with other social groups.



Indicators that cats are in the same social group

There are a number of characteristic behaviors that generally occur only among cats that positively affiliate with each other. In a multi-cat setting, the following behaviors can identify which cats are in the same social group and should thus have a group-specific environment:

- Facial rubbing or body rubbing between cats
- Tail wrapping (Figure 8a)
- Resting or sleeping in physical contact or close proximity
- Playing together
- Allogrooming (Figure 8b)



Figure 8 Body rubbing and tail wrapping (a), and allogrooming (b) are behaviors that indicate cats are in the same social group and should have environmental resources separate from other cats or social groups. Images courtesy of Anne Marie Dossche (a) and Sarah Ellis (b)



- ◆ Veterinary hospital cages should be large enough to allow intra-cage resources to be spread out, including resting and hiding areas separate from food and water. Toileting areas should always be located away from food and water dishes.
- Double cages and dog-size cages can be used to enlarge the space between resources.
- Cats in the veterinary practice should be caged in a separate room from dogs to reduce fear and stress.
- ♣ Ideally, cages should not face other cats' cages. If this is difficult to arrange, other options include covering the front of occupied cages and maximizing the distance between cages.
- Place cages in elevated banks if possible.



Veterinary hospital cages should be large enough to allow intra-cage resources to be spread out, including resting and hiding areas separate from food and water.

Pillar 3 - Provide opportunity for play and predatory behavior

Description

Cats should be able to engage in pseudopredatory play and feeding behaviors. This can be achieved by providing toys, opportunities for play-based interaction with the cat owner and with other socially compatible cats, and feeding devices and practices that require the cat to actively acquire food.

Pillar 3 - rationale

The cat has a strong instinct to display a predatory behavioral sequence consisting of locating, capturing (stalking, chasing, pouncing), killing, preparing and eating its prey. Predatory behavior occurs even in well-fed cats. For cats that are able to hunt, predation consumes a significant proportion of their daily activities, requiring considerable physical activity and mental engagement. Planting or failing to provide cats with opportunities for predatory-type behaviors can result in obesity or boredom and frustration that can express itself as overgrooming, stress-associated disease or misdirected aggressive behavior. 33,34

Methods

Allow the cat to express as many aspects of the predatory sequence as possible by providing play and feeding activities.

Using food to mimic predatory behavior

- Hide food in multiple locations.
- Scatter-feed dry food or kibble, or toss kibbles for cats to chase.
- Provide puzzle feeders, handmade or store-bought timed feeders to promote small and frequent meals (Figure 9).

Using play to provide exercise and mimic predatory behavior

- ❖ Move a rod or wand with a fur or feather toy on the end in a way that mimics flying prey (swooping through the air) or ground prey (moving in straight lines swiftly away from the cat).
- ◆ Let the cat catch the toy on the end of the rod or wand to simulate a capture (Figure 10).
- Reward the cat with a treat following play or interaction with the owner.
- Use toys that cats can manipulate with their paws or mouth and those that can contain food.
- Use feather and fur toys that can be pounced on and tossed into the air to mimic flying or ground prey.
- Use large, soft toys that can be raked and bitten.







Figure 9 (a) This homemade feeding device made from empty toilet paper tubes combines access to food with an element of play. (b) Plastic food containers or an egg carton are good alternatives. (c) A store-bought feeding ball allows the cat to mimic predatory behavior. Images courtesy of Adrian Bovey (a and b) and Sarah Ellis (c)



Figure 10 A feather toy can be used for exercise and to mimic a cat's prey. Courtesy of Ilona Rodan

- Hide toys in puzzle boxes or other locations that require searching, locating and capturing.
- Use the cat's toys on a rotating basis to prevent habituation and boredom.35
- Avoid using hands and feet in any type of play to prevent injury to the cat or handler.

Other considerations

- The outdoor environment can provide greater space for interactive play and to stimulate behaviors such as chasing, leaping and pouncing.
- In multi-cat households, ensure that there are toys in separate locations to prevent competition and social tension.
- In multi-cat households, owners should play with individual cats at separate times and locations.
- Older cats still need to play, but the type and intensity of play may need to be modified.
- Kittens generally have a greater need for inter-cat play and for greater intensity and duration of play.
- To prevent injury, kittens should have sizeappropriate toys and puzzle feeders.

Veterinarians can add an extra value to their services by assessing their patients' environmental needs and helping owners develop strategies to accommodate them.

- ❖ All toys with string or other parts that can potentially be ingested by the cat should be put away after play.
- Avoid purchasing toys with small, ingestible parts and bells, or remove these components prior to allowing free access or unsupervised play.
- Caged cats should not have access to plastic puzzle balls or other hard toys that could make loud noises by striking the cage.
- Convalescent cats should have interactive play opportunities outside their cage if possible and in ways that are appropriate for their physical limitations.
- Consistency in care-givers and timing of play helps create familiarity and reduce stress during convalescence.

Pillar 4 – Provide positive, consistent and predictable human-cat social interaction

Description

Cats are companion animals that benefit from regular, friendly and predictable social interaction with humans. Consistent and positive handling of the cat from a young age leads to positive behaviors such as reduced fear and stress and a strong human–cat bond. Social preferences among cats vary widely, and are influenced by factors such as genetics, early rearing conditions, and life experiences.³⁵ Many cats prefer a high frequency, low intensity level of social contact with humans, a scenario that gives them a good deal of control. In this setting, cats are able to initiate, moderate and end their interaction with humans.

Methods

Do not force interaction with a cat. Let the cat initiate, choose and control the type of human contact. People should lower themselves to the cat's level, avoid fixed eye contact, and give the cat time to approach and make physical contact. Handlers should give the cat time to sniff their hands and get acquainted. If the cat appears relaxed and wants to interact (see box below), gentle stroking on the head and around the cheeks is the most appropriate way to make contact.²¹ Talking gently to the cat can help to put it at ease. When a cat ends an interaction by moving away, do not force further contact. Cats' individual preferences determine how much they like human interactions such as petting, grooming, being played with or talked to, being picked up, and sitting or laying on a person's lap. Cat owners should learn each cat's individual preferences to develop a strong bond with their feline pets.

Cats are companion animals that benefit from regular, friendly and predictable social interaction with humans.



Other considerations

- ♣ To prevent tension in a multi-cat household, every cat should receive individual attention without intervention by other cats.
- ♣ Kittens should be introduced to human handling during their formative socialization period, which occurs between 2 and 7 weeks of age.³6 Gentle handling by humans during this period has a positive and lasting effect on the cat's relationships with humans, and results in a more adaptable, less easily distressed cat. Negative experiences during this period can result in long-term fear.³7
- ❖ Kittens may enjoy longer, more interactive play with humans than adult cats.
- ♣ Ideally, a minimum of four people should handle kittens during their formative socialization period to instill a perception that people are not to be feared. ³⁶ Short handling sessions totaling an hour a day have been shown to lead to friendly adult cats. ³⁸
- After a cat reaches social maturity, usually at 2–3 years of age, the style and expectations of interaction with

humans may need to be adjusted to accommodate less frequent and shorter

periods of play.

◆ A cat's preferences for human interaction may change as it ages and experiences sensory decline and restricted mobility. A cat that used to enjoy being picked up or laying on a person's lap may grow to prefer petting at a resting site. It is important to remember,

however, that changes in behavior

or interactions may also be associated with an underlying medical problem and, where appropriate, patients should be

assessed by a veterinarian.

• Consistent, predictable, friendly human contact is important for the welfare of a caged cat, such as in a rescue shelter or veterinary practice. However, the degree of contact that a cat will allow will be influenced by its level of socialization.³⁹

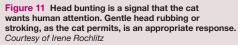
Pillar 4 - rationale

Affiliative behaviors are integral to maintaining positive relationships. Similar behaviors are often directed towards preferred humans; for example, rubbing the head and body on the person, sitting on a person's knee and even, in some cases, licking their skin in an attempt to groom them. However, there is a broad spectrum of social preferences among cats, which can be influenced by genetics and early rearing experiences. Problems such as aggression directed at other cats or humans, stress-related disease and inappropriate elimination

may occur when the cat's social preferences are disregarded.

Signs of relaxation and willingness of the cat to interact with people

- Slow blinking
- Purring, chirruping
- Facial rubbing or head bunting on the hand or other parts of the human body (Figure 11)
- Attempts to climb onto a person's lap
- Staying in close physical proximity with the person
- Pushing the body into the hand of someone who is not interacting with the cat
- A relaxed roll onto the side to expose the belly (avoid touching the belly since many cats may find this area very vulnerable and do not always like to be touched there)





Pillar 5 - Provide an environment that respects the importance of the cat's sense of smell

Description

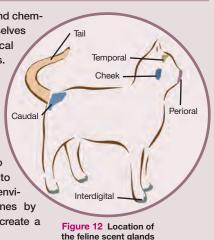
Unlike humans, cats use olfactory and chemical information to evaluate their surroundings and maximize their sense of security and comfort. Olfactory information involves many different smells detected by the nose. Chemical information is detected by the vomeronasal organ. This is an auxiliary olfactory apparatus that detects pheromones, which are chemicals that convey information between individuals of the same species (see box). Cats use olfactory and pheromonal signals through the use of scent marking by facial and body rubbing (Figure 13). This establishes the boundaries of their core living area in which they feel secure and safe. Wherever possible, humans should be careful not to interfere with a cat's olfactory and chemical signals and scent profile.

Methods

- Avoid using products or substances (cleaners, detergents, scented litter or other cat paraphernalia) that may disrupt the cat's sensory perception or the scent profile it associates with its customary surroundings.
- Place footwear or shopping bags at the home entrance to avoid introducing external smells into the home environment.
- Use synthetic pheromones to reduce anxiety, and increase grooming, interest in food and appropriate use of the litterbox.²⁶
- Expose new items to the cat's scent profile by rubbing them with a cloth that has been in contact with the cat's scent glands during positive interactions with humans, or spray new items with a synthetic feline pheromone.
- Provide scratching areas that allow a cat to

How cats use pheromones

Cats investigate different scents and chemical signals produced by themselves and other cats. These chemical signals are known as pheromones. Whereas scents are detected by the nose, pheromones are detected by the vomeronasal organ located in the hard palate. Cats Caudal produce pheromones from various scent glands located on the body (Figure 12), and use them to communicate with other cats and to enhance recognition of their own environment. Cats deposit pheromones by facial rubbing and scratching to create a sense of environmental security.



Pillar 5 - rationale

Compared with humans, cats depend much more upon chemical and olfactory information to explore their environment. If cats sense threatening olfactory or pheromonal information, or if they cannot express their sensory signals as described above, problematic behaviors such as inappropriate elimination or scratching and stress-related

> illness (eg, urinary tract disease) can occur.

deposit its scent through glands in the pads of its feet.

- ❖ Avoid cleaning areas that have been facially marked by the cat (Figure 13b), except in the veterinary practice after patients have been discharged.
- ❖ Wash a cat's bedding on a rotation basis so that some items will retain the cat's scent ('olfactory continuity').

Other considerations

- Homes with outdoor-access flaps in doors may be at greater risk of other cats or animals introducing external scents or gaining access into the home. Vigilance combined with a door flap designed to be operated by the cat's implanted identification microchip are ways of avoiding encroachment of unfamiliar scents. Avoid magnet-operated door flaps since the magnets can attract foreign materials.
- Scratching areas should also be available outdoors for scent deposition.
- Scent marking as well as inappropriate elimination should never be punished.34
- Ensure that each group of cats within the home has an opportunity to scent mark areas (by scratching and facial rubbing) that contain their environmental resources.
- ❖ A cat returning to a multi-cat home from a visit away may smell different, disrupting the home environment's communal scent profile consisting of scents from all feline occupants. This is most likely to occur after a visit to the veterinarian, where smells of medications, antiseptics, cleaners and even, postoperatively, anesthesia gases can be detected by other cats. In such cases, cats that previously got along well can display



Figure 13 Facial rubbing (a) allows a cat to deposit its scent throughout its environment. In order to maintain scent continuity, avoid cleaning facially marked areas (b). Images courtesy of Sarah Ellis

Tips for applying the Guidelines

Commit your practice to meeting the feline patient's environmental needs

Share and discuss the Guidelines with all members of the health care team who interact with clients and feline patients. Identify a health care team member who thoroughly understands the importance, rationale and methods for applying the principles of a healthy feline environment. Assign this person a lead role in counseling clients in proper environmental care of their cats.

Provide immediate environmental support in the practice

In some situations, the longer a cat stays at a veterinary practice, the greater the chance it may experience anxiety and chronic stress due to the unfamiliar surroundings. When this occurs, the examination experience becomes more difficult. It is not uncommon for cats not to eat or eliminate for the first 24 h after arrival, then resume their normal behaviors. Some minor but immediate adjustments to the clinic environment can have a calming effect on the feline patient. These include giving a cat that is placed in a hospital cage the chance to hide by covering the front of the cage with a towel or by placing a cardboard box in the cage, providing perches, using the same care-givers and maintaining consis-

Include environmental assessment as part of preventive health care and wellness exams

Private practice veterinarians

tent schedules.

Using the information provided in these Guidelines, an environmental needs assessment should be included as a component of every preventive health care examination. Based on that assessment and discussion

with the cat owner, team members can offer encouragement and feedback on what the client has already done to maintain a healthy environment for his or her cat, and make suggestions for improvements.

If the client has a complaint about a cat's behavior, or if the examination reveals a stress-related problem, the veterinarian will likely want a more detailed history. A follow-up visit may be appropriate if the cat has evidence of chronic, stress-related disease or adverse behavior linked to its environment. The exam should be followed with a phone call or e-mail from a member of the health care team to inquire about the cat's response to any recommendations for environmental improvement. If the client sees little or no improvements in the cat's behavior or condition, it is appropriate to refer to a behavioral consultant.

Rehoming or shelter veterinarians

Rehoming or shelter veterinarians are in a unique position to educate new or prospective cat owners about the importance of creating a welcoming home environment for a newly adopted cat. A 'resource map' showing ideal locations and types of envi-

ronmental resources is an excellent way of beginning a discussion about the environmental needs of cats.

♣ Apply the Guidelines at home

If health care team members have cats as household pets, encourage them to apply the recommendations in these Guidelines and observe their pets' response. Making your home truly 'cat friendly' is an excellent way of acquiring firsthand experience in creating and understanding the value of a healthy feline environment.

An environmental needs assessment should be included as a component of every preventive health care examination.

aggressive behavior towards one another. To avoid this, try to arrange routine veterinary visits for all cats at once.

- ❖ If only one cat has been away from a multi-cat household (eg, for hospitalization), place a synthetic feline pheromone diffuser in the home to help maintain the existing scent profile and aid reintegration with other cats in the household.
- When a cat returns home, keep it in a separate room until cats are calm before reintroducing it to other cats.
- Minimize human involvement in reintroducing a cat to a multi-cat household.
- Negative interactions between cats should be disrupted in a neutral fashion, whereby the handler does not display more favorable treatment to one cat versus another.
- Kittens learn to adapt to scents they

experience for the first time. Exposing kittens in a positive and gradual way to new scents that they may encounter later in life will help them become more tolerant of new smells and scent changes later on.

- Cleaning a veterinary cage by spot cleaning will help maintain its scent profile. This entails cleaning only parts of the cage at any one time to ensure some of the cat's scent remains.
- ❖ Introducing synthetic feline pheromones can help reduce distress in a caged environment where novel scents are more likely and there is less opportunity for an incoming cat to scent mark.²⁶
- If the cat is placed in a cage, even if only for a short stay, it should be accompanied by its bedding from its previous environment.

Further guidelines

The previously published 'AAFP and ISFM Feline-Friendly Nursing Care Guidelines' and the 'AAFP and ISFM Feline-Friendly Handling Guidelines', available online at jfms.com, provide additional recommendations for delivering optimum health care to feline patients.

SUMMARY POINTS

- 💠 To give a cat the best life possible as a human companion, all those who live and work with cats should understand basic feline environmental needs and behavior patterns that apply to all cats regardless of lifestyle.
- A cat thrives when we provide a safe haven, multiple and separate food, water, toileting and scratching/resting areas, opportunities for play and predatory behavior, and positive, respects the importance of how cats process and respond to sensory information.
- By teaching cat owners these concepts and implementing them in our veterinary hospitals and animal shelter facilities, we will make cats healthier, happier and more approachable patients and companions.
- Meeting the environmental needs of each cat we treat will improve cat welfare, optimize health care delivery, and support the relationship between cats and their owners.

Acknowledgements

The authors gratefully acknowledge the contributions of Mark Dana of Kanara Consulting Group, LLC in the preparation of these Guidelines.

References

- Westropp JL, Kass PH and Buffington CA. Evaluation of the effects of stress in cats with idiopathic cystitis. Am J Vet Res 2006; 67: 731-736.
- Stella JL, Lord LK and Buffington CA. Sickness behaviors in response to unusual external events in healthy cats and cats with feline interstitial cystitis. J Am Vet Med Assoc 2011; 238: 67-73.
- Tanaka A, Wagner DC, Kass PH and Hurley KF. Associations among weight loss, stress, and upper respiratory tract infection in shelter cats. J Am Vet Med Assoc 2012; 240: 570-576.
- Pryor PA, Hart BL, Bain MJ and Cliff KD. Causes of urine marking in cats and effects of environmental management on frequency of marking. J Am Vet Med Assoc 2001; 219: 1709-1713.
- Carlstead K, Brown JL and Strawn W. Behavioral and physiological correlates of stress in laboratory cats. Appl Anim Behav Sci 1993; 38: 143-158.
- Bergman L, Hart BL, Bain M and Cliff K. Evaluation of urine marking by cats as a model for understanding veterinary diagnostic and treatment approaches and client attitudes. J Am Vet Med Assoc 2002; 221: 1282-1286.
- Buffington CA. External and internal influences on disease risk in cats. J Am Vet Med Assoc 2002; 220: 994–1002.
- Buffington CA, Westropp JL, Chew DJ and Bolus RR. Clinical evaluation of multimodal environmental modification (MEMO) in the management of cats with idiopathic cystitis. J Feline Med Surg 2006; 8: 261-268.
- Patronek GJ, Glickman LT, Beck AM, McCabe GP and Ecker C. Risk factors for relinquishment of cats to an animal shelter. J Am Vet Med Assoc 1996; 209: 582-588.
- 10 Driscoll CA, Menotti-Raymond M, Roca, AL, Hupe K,

- Johnson WE, Geffen E, et al. The Near Eastern origin of cat domestication. Science 2007; 317: 519-523.
- Bradshaw JWS. The behaviour of the domestic cat. Wallingford, UK, CAB International Publications, 1992.
- 12 Overall KL. Normal feline behavior. In: Clinical behavioral medicine for small animals. St Louis, MO: Mosby, 1997, pp 45-76.
- 13 Rochlitz I. Basic requirements for good behavioural health and welfare of cats. In: Horwitz DF and Mills D (eds). BSAVA manual of canine and feline behavioural medicine. Gloucester, UK: British Small Animal Veterinary Assocation, 2009, pp 35-48.
- 14 Rochlitz I. Housing and welfare. In: Rochlitz (ed). The welfare of cats. Dordrecht, The Netherlands: Springer, 2005, pp 177-203.
- 15 Rand JS, Kinnaird E, Baglioni A, Blackshaw J and Priest J. Acute stress hyperglycemia in cats is associated with struggling and increased concentrations of lactate and nor**epinephrine.** *J Vet Intern Med* 2002; 16: 123–132.
- 16 Herron ME and Buffington CA. Feline focus: environmental enrichment for indoor cats. Compend Contin Educ Vet 2010; 32:
- 17 Griffin B and Hume KR. Recognition and management of stress in housed cats. In: August JR, ed. Consultations in feline internal medicine. Vol 5. St Louis. MO: Elsevier, 2006, pp 717-734.
- 18 Notari L. Stress in veterinary behavioural medicine. In: Horwitz DF and Mills D (eds). BSAVA manual of canine and feline behavioural medicine. Gloucester, UK: British Small Animal Veterinary Association, 2009, pp 136–145.
- Macdonald DW, Yamaguchi N and Kerby G. Group-living in the domestic cat: its sociobiology and epidemiology. In: Turner DC and Bateson P (eds). The domestic cat: the biology of its behaviour. Cambridge, UK: Cambridge University Press, 2000, p 95.
- 20 Overall KL. Recognizing and managing problem behavior in breeding catteries. In: August JR (ed). Consultations in feline internal medicine. St Louis, MO: Saunders, 1997, pp 634-646.

- 21 Soennichsen S and Chamove AS. **Responses of cats to petting by humans.** *Anthrozoos* 2002; 15: 258–265.
- 22 Neilson JC. Top 10 cat behavior tips. Vet Med 2005; 100: 743–749
- 23 Crowell-Davis SL, Curtis TM and Knowles RJ. Social organization in the cat: a modern understanding. J Feline Med Surg 2004; 6: 19–28.
- 24 McMillan FD. **Development of a mental wellness program for animals.** *J Am Vet Med Assoc* 2002; 220: 965–972.
- 25 Kronen PW, Ludders JW, Erb HN, Moon PF, Gleed RD and Koski S. A synthetic fraction of feline facial pheromones calms but does not reduce struggling in cats before venous catheterization. *Vet Anaesth Analg* 2006; 33: 258–265.
- 26 Griffith CA, Steigerwald ES and Buffington CA. Effects of a synthetic facial pheromone on behavior of cats. J Am Vet Med Assoc 2000; 217: 1154–1156.
- 27 Pageat P and Gaultier E. Current research in canine and feline pheromones. Vet Clin North Am Small Anim Pract 2003; 33: 187–211.
- 28 Bowen J and Heath S. Part 2: Basic tools in behavioural medicine: an overview of feline social behaviour and communication. In: Behavior problems in small animals, practical advice for the veterinary team. Edinburgh, UK: Elsevier Health Sciences, 2005, pp 29–36.
- 29 Kry K and Casey R. The effect of hiding enrichment on stress levels and behaviour of domestic cats (*Felis sylvestris catus*) in a shelter setting and the implications for adoption potential. *Anim Welfare* 2007; 16: 375–383.
- 30 Gourkow N. The emotional life of cats: a manual for improving the psychological well-being of shelter cats. British Columbia Society for the Prevention of Cruelty to Animals, Vancouver, Canada, 2004.
- 31 Hall SL and Bradshaw JWS. The influence of hunger on object play by adult domestic cats. Appl Anim Behav Sci 1998; 58: 143–150.
- 32 Fitzgerald BM and Turner DC. **Hunting behaviour of domestic cats and their impact on prey populations.** In: Turner DC and Bateson P (eds). The domestic cat: the biology of its behaviour. Cambridge, UK: Cambridge University Press, 2000, pp 152–175.
- 33 Clarke DL, Wrigglesworth D, Holmes K, Hackett R and Michel K. Using environmental and feeding enrichment to facilitate feline weight loss. J Anim Physiol Anim Nutr 2005; 89: 427.

- 34 Heath SE. **Behaviour problems and welfare.** In: Rochlitz I (ed). The welfare of cats. Dordrecht, The Netherlands: Springer, 2005, pp 91–118.
- 35 Halls SL, Bradshaw JWS and Robinson IH. Object play in adult domestic cats: the roles of habituation and disinhibition. Appl Anim Behav Sci 2001; 79: 263–271.
- 36 Karsh EB and Turner DC. **The human–cat relationship.** In: Turner DC and Bateson P (eds). The domestic cat: the biology of its behaviour. Cambridge, UK: Cambridge University Press, 1988, pp 159–177.
- 37 McMillan FD. Commentary: Development of a mental wellness program for animals. *J Am Vet Med Assoc* 2002; 220: 965–972.
- 38 McCune A, McPherson JA and Bradshaw JWS. **Avoiding problems: the importance of socialisation.** In: Robinson I (ed). The Waltham book of human–animal interaction: benefits and responsibilities of pet ownership. Oxford, UK: Pergamon/Elsevier Science Ltd, 1995.
- 39 Gourkow N and Fraser D. The effect of housing and handling practices on the welfare, behaviour and selection of domestic cats (*Felis sylvestris catus*) by adopters in an animal shelter. *Anim Welfare* 2006; 15: 371–377.

Additional resources

General reviews on how to meet the environmental needs of cats

- Ellis S. Environmental enrichment: practical strategies for improving animal welfare. J Feline Med Surg 2009; 11: 901–912.
- Herron ME and Buffington CA. Feline focus: environmental enrichment for indoor cats. Compend Contin Educ Vet 2010; 32: E1–E5.
- Rochlitz I. Housing and welfare. In: Rochlitz I (ed). The welfare of cats. Dordrecht, The Netherlands, Springer, 2005, pp 177–203.
- Rochlitz I. Basic requirements for good behavioural health and welfare of cats. In: Horwitz DF and Mills D (eds). BSAVA manual of canine and feline behavioural medicine. Gloucester, UK: British Small Animal Veterinary Assocation, 2009, pp 35–48

Website

The Ohio State University College of Veterinary Medicine. The Indoor Pet Initiative. Available at: indoorpet.osu.edu/

Available online at jfms.com, www.isfm.net and www.catvets.com

Reprints and permission: sagepub.co.uk/journalsPermissions.nav

